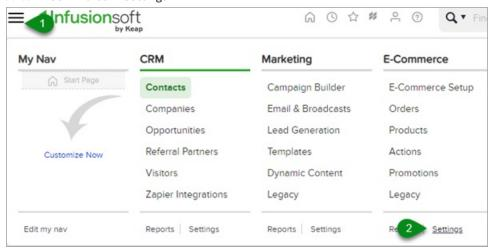
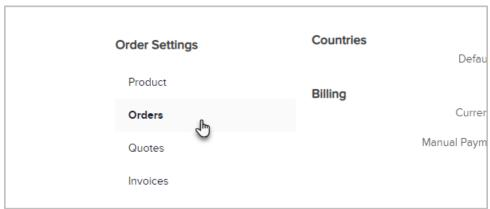
How to locate your Merchant Account ID %

To connect your online store to your Merchant Account that is setup within Infusionsoft, you will need your Merchant ID. Here are the steps to locate your Merchant ID.

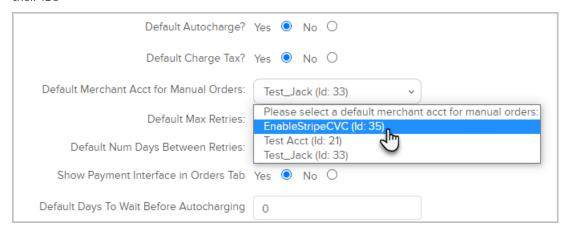
1. Go to E-Commerce > Settings



2. Click Orders from Left hand menu



3. Open the **Default Merchant Acct for Manual Orders** drop-down to view your Merchant Accounts along with their IDs



Note! For questions about how to use this feature, please contact our Support Team. To provide feeback on the accuracy of this article, use the form below.